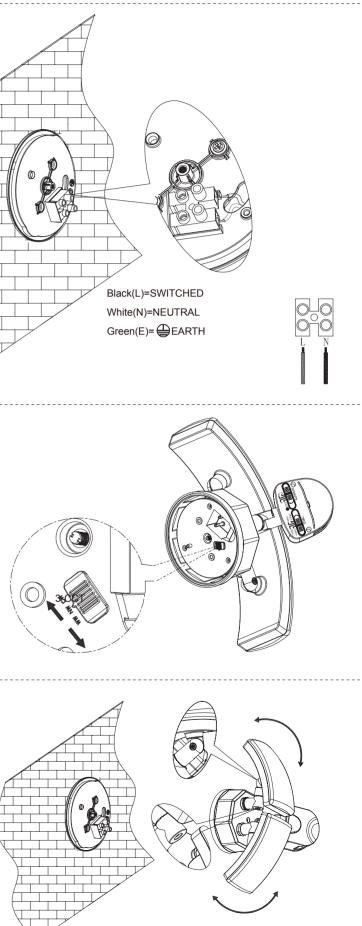


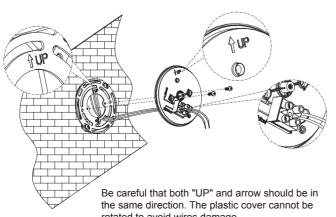
Choose a preferred color temp. by slide switch if with CCT selected function.

Loosen the screws on the swing arm,

lock the screws on the swing arm.



Step 3



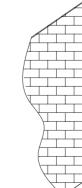
Wires to be pass through the hole of plastic cover. Install the plastic cover to circle crossbar with screws.

\_\_\_\_\_

rotated to avoid wires damage

circle crossbar

Step 6



## INSTALLATION INSTRUCTION SECURITY LIGHT